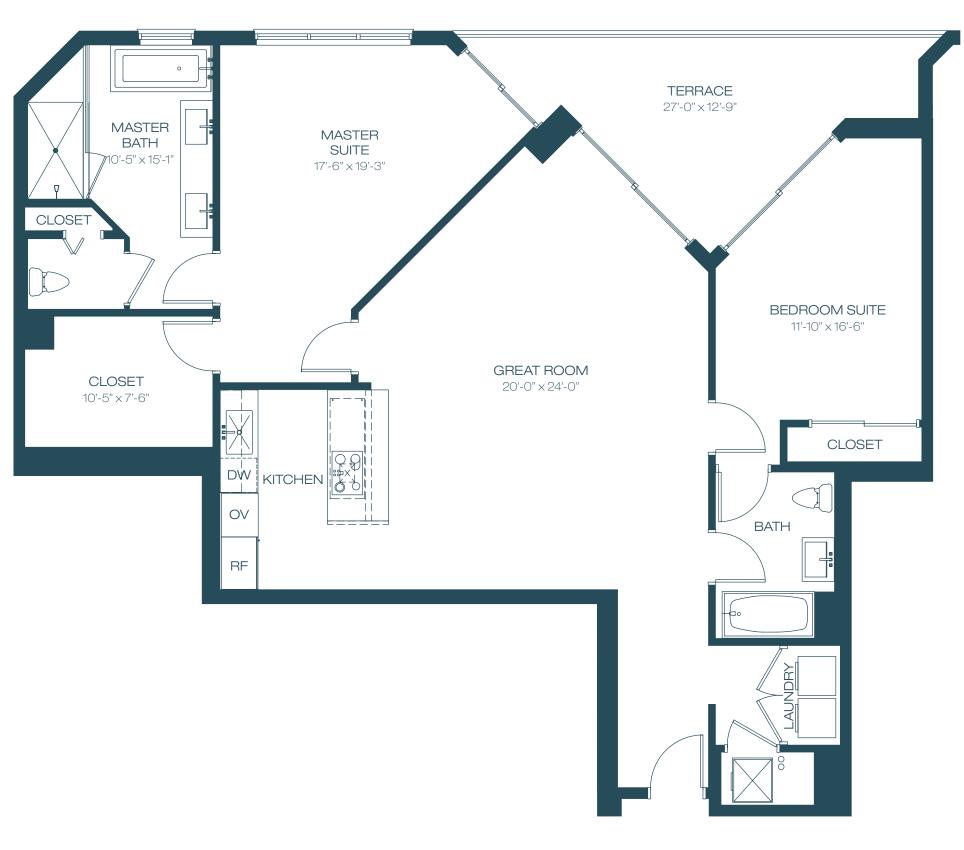


17201 Biscayne Boulevard, North Miami Beach, FL 33160

2nd & 3rd Floor Residences

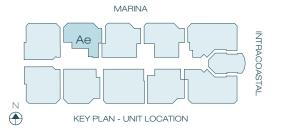




UNIT Ae - 03 Line

2	BEDROOMS	2	BATHROOMS
	TERIOR RRACE	1,530 187) SF 142 M ² 7 SF 17 M ²
ТО	TAL	1,717	7 SF 159 M ²





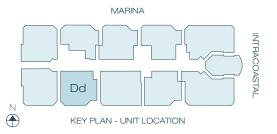




UNIT Cd - 04 Line

2	BEDROOMS + DEN	3	BATHF	ROOMS
	ERIOR RRACE	1,912 250		178 M² 23 M²
TO	TAL	2,162	SF	201 M ²

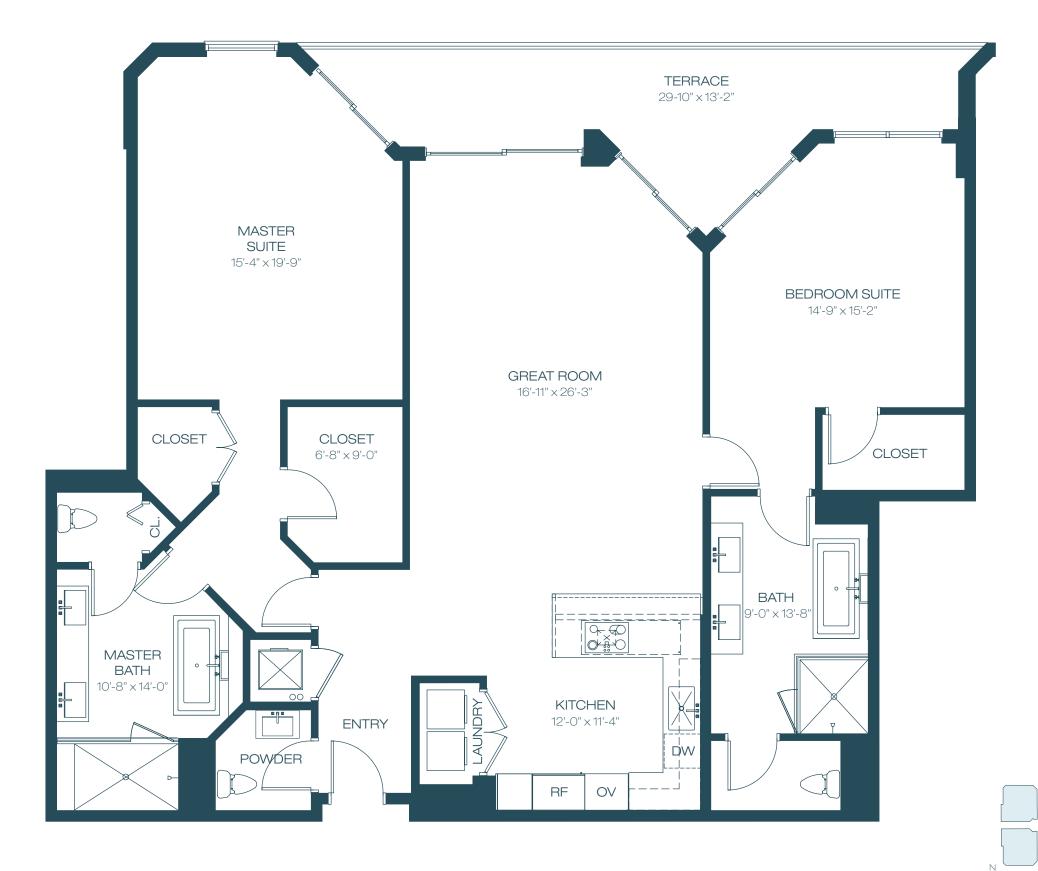




MARINA

KEY PLAN - UNIT LOCATION





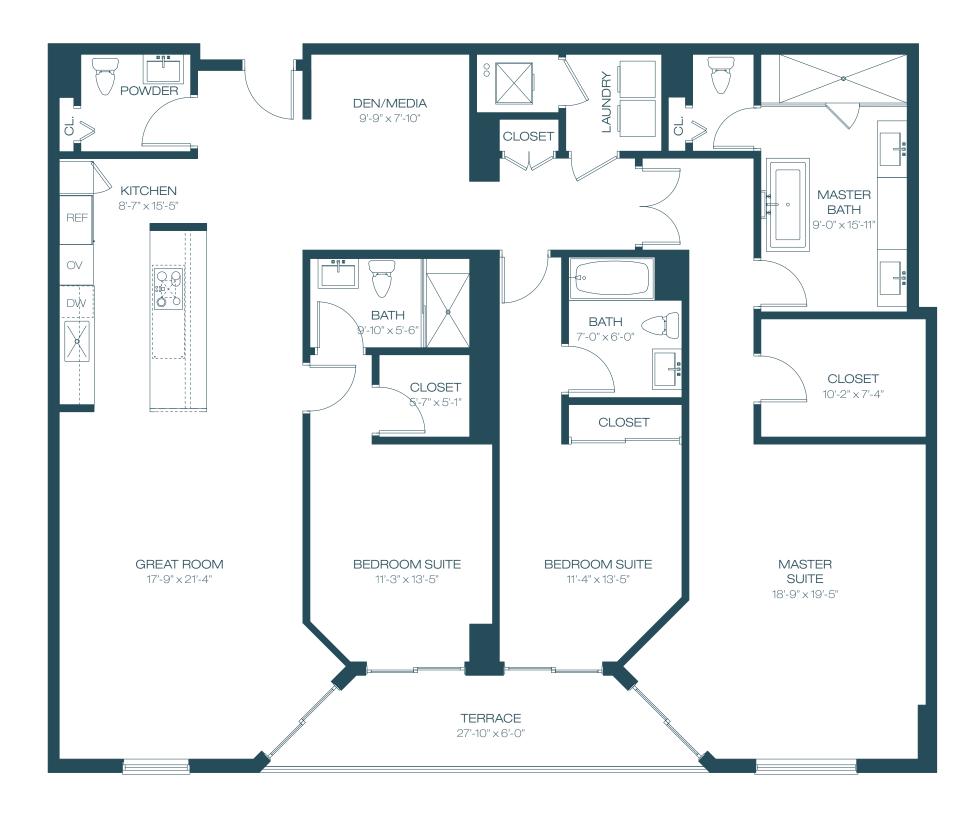
UNIT Bb - 05 Line

2	BEDROOMS	2.5	BATHF	ROOMS
	ERIOR RRACE	1,939 197	SF SF	180 M² 18 M²
TO	TAL	2,136	SF	199 M²

17201 BISCAYNE BOULEVARD, NORTH MIAMI BEACH, FL 33160

All dimensions are approximate and all floor plans and development plans are subject to change. Stated square footages and dimensions are measured to the exterior walls and the centerline of interior airspace between the perimeter walls and excludes all interior structural components and other common elements). This method used herein is generally found in sales materials and is provided to allow a prospective buyer to compare the Units with units in other condominium projects that utilize the same method. The square footage of the units, as determined under both methods, can be found in Exhibit 2 to the Declaration of Condominium. Terracose are Limited Common Elements, but are not periments of rooms set forth on this floor plan are generally taken at the farthest points of each given room (as described above and as if the room were a perfect rectangle), without regard for any cutouts or variations. Accordingly, the area of the actual room will typically be smaller than the product obtained by multiplying the stated length and will not necessarily accurately reflect the final plans and specifications for the development.

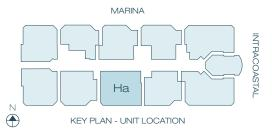




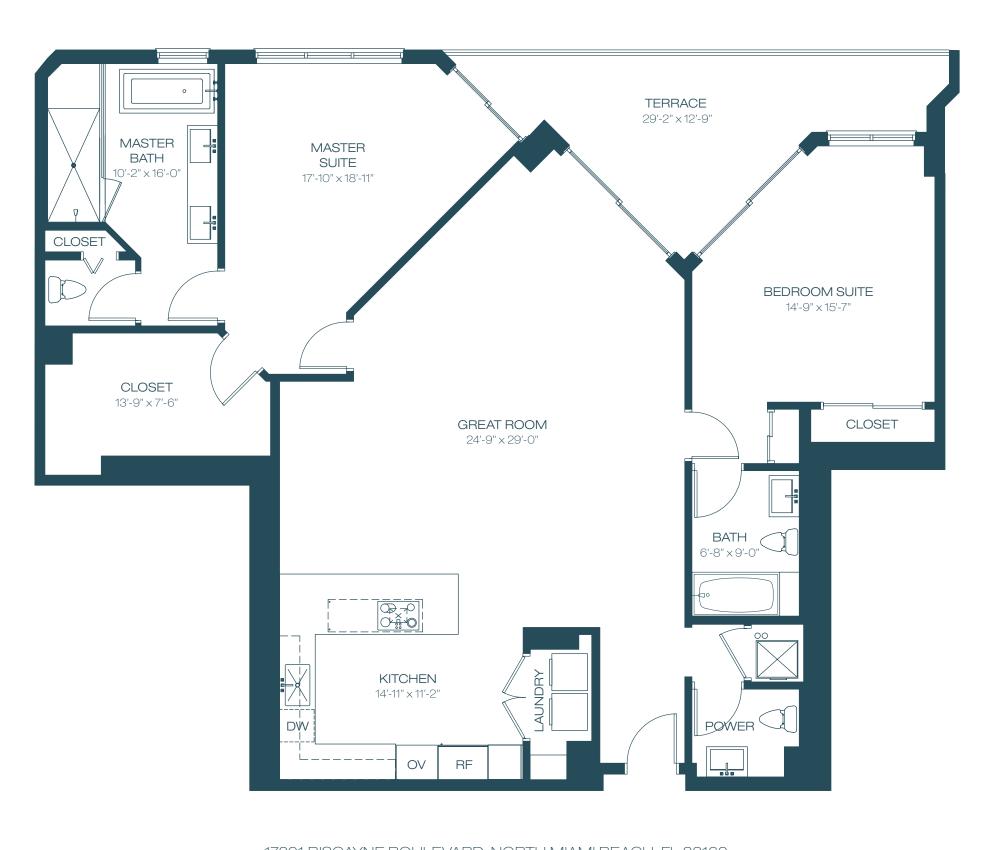
UNIT Ha - 06 Line

3	BEDROOMS	3.5	BATHROOMS
	ERIOR RRACE	2,287 131	7 SF 213 M ² 1 SF 12 M ²
TO	 TAL	2,418	3 SF 225 M ²





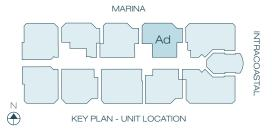




UNIT Ad - 07Line

2	BEDROOMS	2.5	BATHROOMS
	ERIOR RRACE	1,843 209	
TO	 ГАL	2,052	2 SF 190 M ²





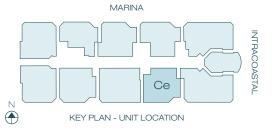




UNIT Ce - 08 Line

2	BEDROOMS + DEN	3	BATHF	ROOMS
	ERIOR RRACE	1,840 27)SF 1SF	171 M² 25 M²
ТО	TAL	2,11	1 SF	196 M²





All dimensions are approximate and all floor plans and development plans are subject to change. Stated square footages and dimensions are measured to the exterior walls and the centerline of interior demissing walls between units and in fact vary from the dimensions that would be determined by using the description and definition of the "Unit" set forth in the Declaration (which generally only includes the interior airspace between the perimeter walls and excludes all interior structural components and other common elements). This method used herein is generally found in sales materials and is provided to allow a prospective buyer to compare the Units with units in other condominium projects that utilize the same method. The square footage of the units, as determined under both methods, can be found in Exhibit 2 to the Declaration of Condominium. Terraces are Limited Common Elements, but are not part of the Unit when the farthest points of each given room (as described above and as if the room were a perfect rectangle), without regard for any cutouts or variations. Accordingly, the area of the actual room will typically be smaller than the product obtained by multiplying the stated length of the residence of the actual room will vary with actual construction. This floor plan and will vary with actual construction for the residence type indicated and is provided for informational purposes only. The actual floor plan of the residence may differ. All floor plans are proposed and conceptual only, and are subject to change and will not necessarily accurately reflect the final plans and specifications for the development.

MARINA

KEY PLAN - UNIT LOCATION

MIAMI

MASTER **BEDROOM SUITE BEDROOM SUITE GREAT ROOM** TERRACE SUITE 12'-2" × 13'-0" 11'-4" × 15'-4" 17'-3" × 21'-3" 15'-0" × 23'-3" 15'-0" × 19'-2" BATH CLOSET 10'-4" × 12'-2" BREAKFAST 11'-0" × 11'-6" KITCHEN 15'-2" × 8'-7" $\bigcirc \lor$ DW. **MASTER** BATH **POWDER** 13'-3" × 14'-5"

UNIT Eb - 09 Line

2	BEDROOMS	3.5	BATH	ROOMS
	ERIOR RRACE	2,305 191	SF	214 M ² 18 M ²
TO	TAL	2,496	SF	232 M ²

MIAMI

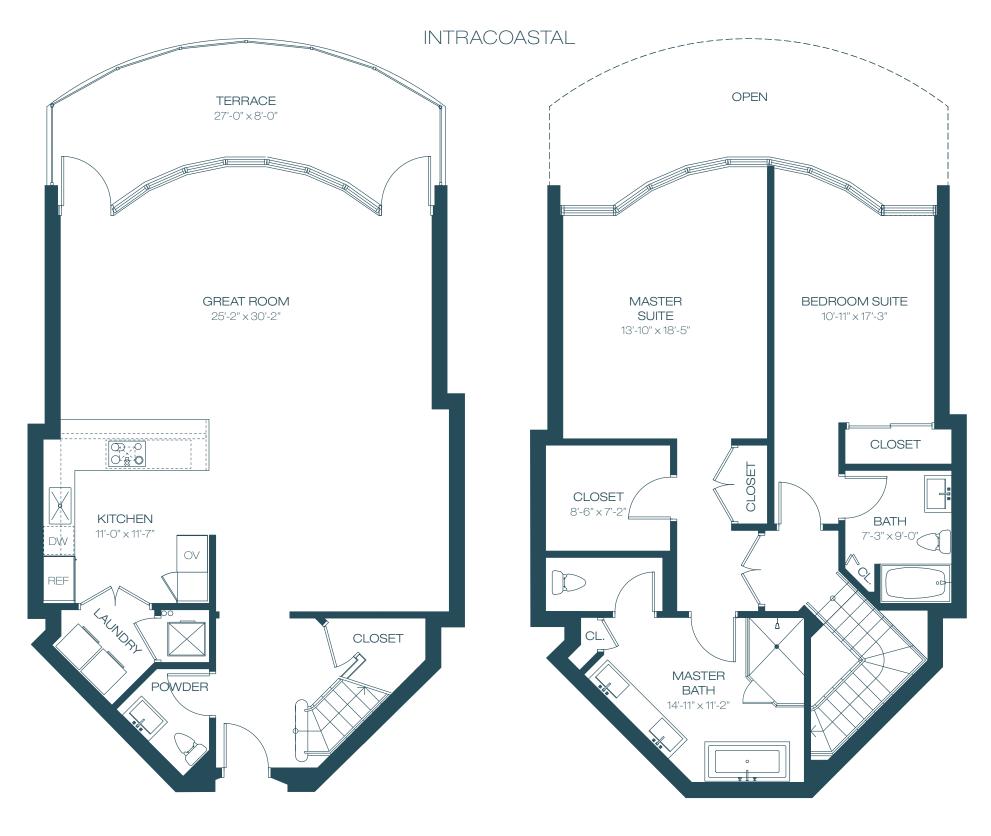


UNIT Fb - 10 Line

3	BEDROOMS	3.5	BATH	ROOMS
	ERIOR RRACE	2,484 191	ISF ISF	231 M ² 18 M ²
TO	TAL	2,675	SF	249 M ²

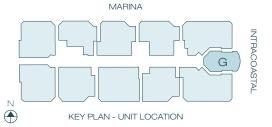






UNIT G - 11 Line

2	BEDROOMS	2.5	BATHROOMS
	ERIOR RRACE	2,080 216) SF 193 M ² S SF 20 M ²
TO	TAL	2,296	SF 213 M ²



4th Floor Residences

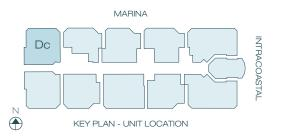




UNIT Dc - 01 Line

2	BEDROOMS + DEN	2.5	BATHROOMS
	ERIOR RRACE	2,114 247	ISF 196 M ² 7 SF 23 M ²
TO	 ТАL	2,36	1 SF 219 M ²





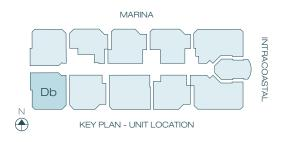




UNIT Db - 02 Line

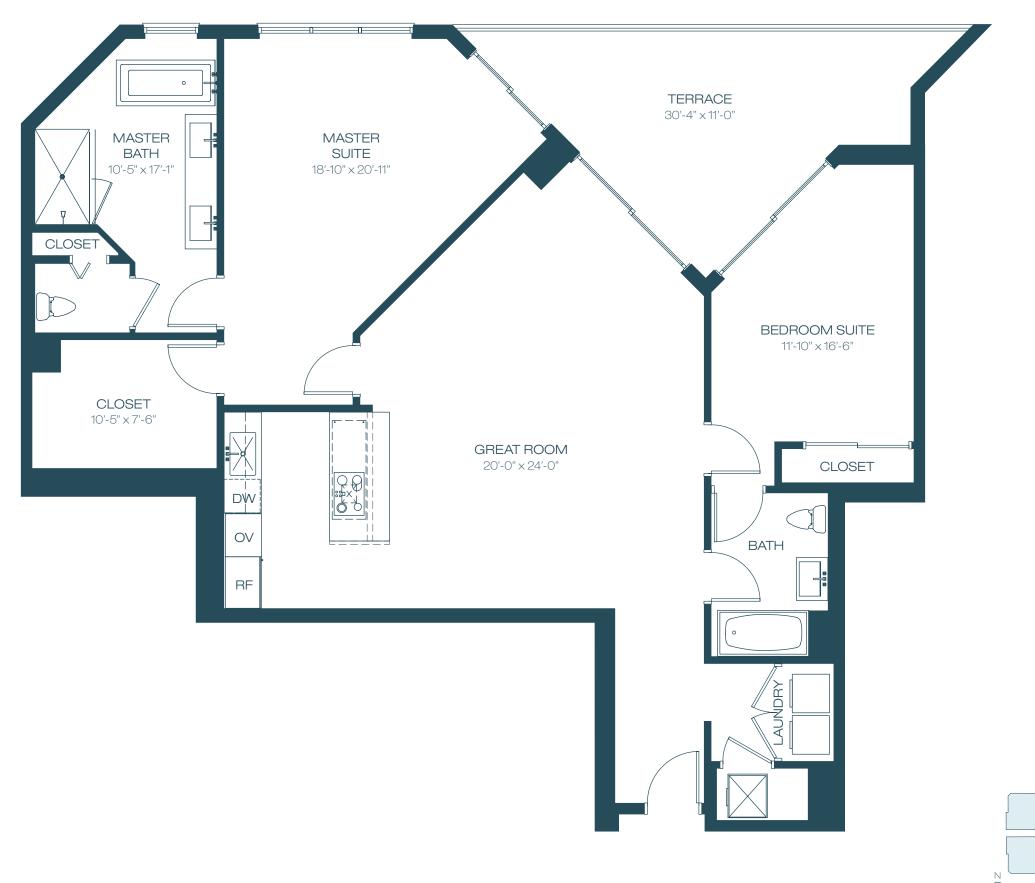
2	BEDROOMS + DEN	2.5	BATHF	ROOMS
	ERIOR RRACE	2,114 248		196 M² 23 M²
TO	TAL	2,362	SF	219 M ²





KEY PLAN - UNIT LOCATION





UNIT Ac - 03 Line

2	BEDROOMS	2	BATHROOMS
	ERIOR RRACE	1,58° 229	1 SF 147 M ² 9 SF 21 M ²
TO	TAL	1,810) SF 168 M ²

17201 BISCAYNE BOULEVARD, NORTH MIAMI BEACH, FL 33160

All dimensions are approximate and all floor plans and development plans are subject to change. Stated square footages and dimensions are measured to the exterior walls and the centerline of interior demissing walls between units and in fact vary from the dimensions that would be determined by using the description and definition of the "Unit" set forth in the Declaration (which generally only includes the interior airspace between the perimeter walls and excludes all interior structural components and other common elements). This method used herein is generally found in sales materials and is provided to allow a prospective buyer to compare the Units with units in other condominium projects that utilize the same method. The square footage of the units, as determined under both methods, can be found in Exhibit 2 to the Declaration of Condominium. Terraces are Limited Common Elements, but are not part of the Unit when the farthest points of each given room (as described above and as if the room were a perfect rectangle), without regard for any cutouts or variations. Accordingly, the area of the actual room will typically be smaller than the product obtained by multiplying the stated length of the residence of the actual room will vary with actual construction. This floor plan and will vary with actual construction for the residence type indicated and is provided for informational purposes only. The actual floor plan of the residence may differ. All floor plans are proposed and conceptual only, and are subject to change and will not necessarily accurately reflect the final plans and specifications for the development.

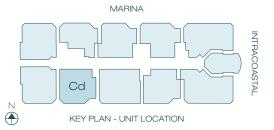




UNIT Cb - 04 Line

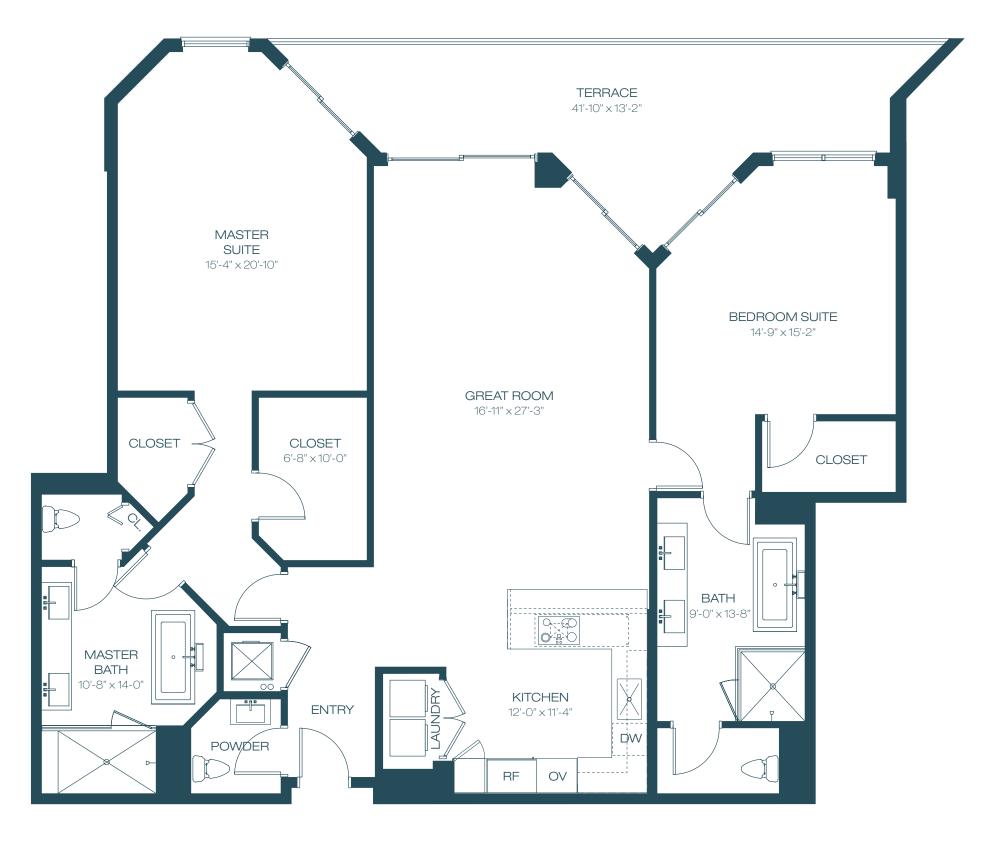
2	BEDROOMS + DEN	3	BATHROOMS	
1	FERIOR RRACE	1,961 295		182 M ² 27 M ²
ТО	TAL	2,256	SF	209 M ²







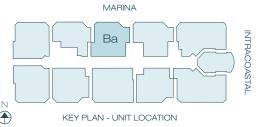
MIAMI



UNIT Ba - 05 Line

2	BEDROOMS	2.5	BATHROOMS	
	ERIOR LCONY	1,976 288		
TO	TAL	2,264	SF 210 M ²	





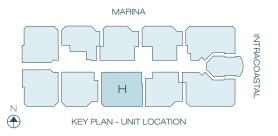




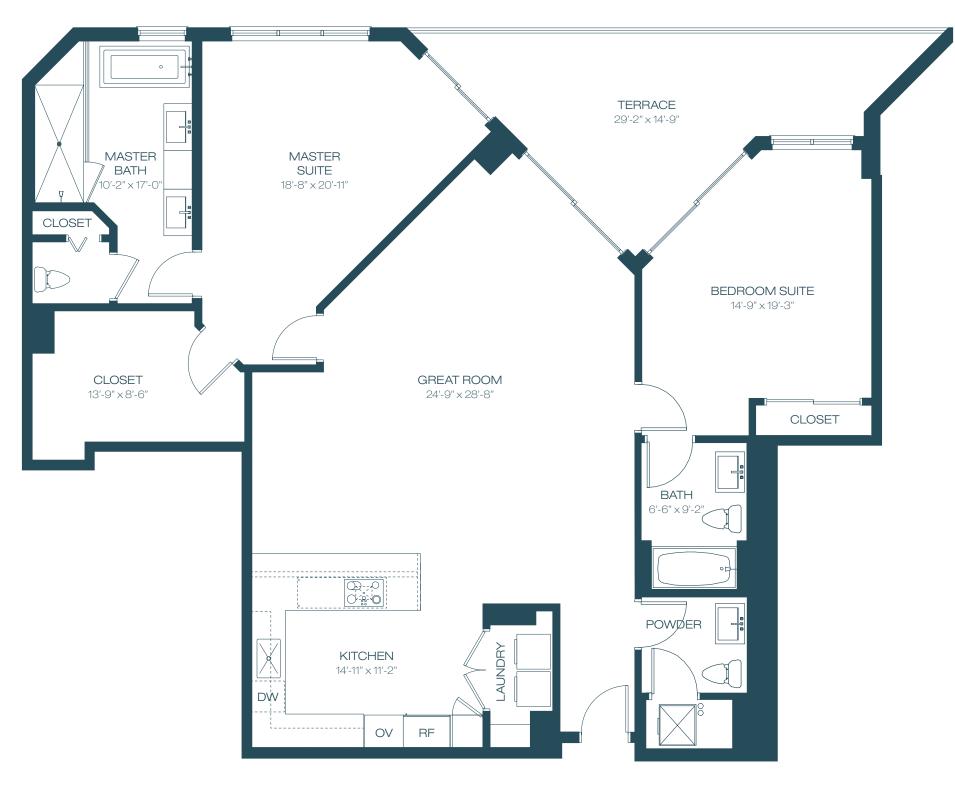
UNIT H - 06 Line

3	BEDROOMS + DEN	3.5	BATHROOMS
INTERIOR TERRACE		2,332 190	2 SF 217 M ² 3 SF 18 M ²
TO	TAL	2,522	2SF 234 M ²





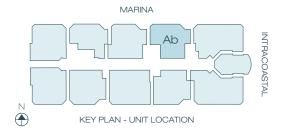




UNIT Ab - 07 Line

2	BEDROOMS	2.5	BATHROC	DMS
INTERIOR TERRACE		1,904 257		7 M ² 4 M ²
TOTAL		2,16	1SF 20	1 M ²



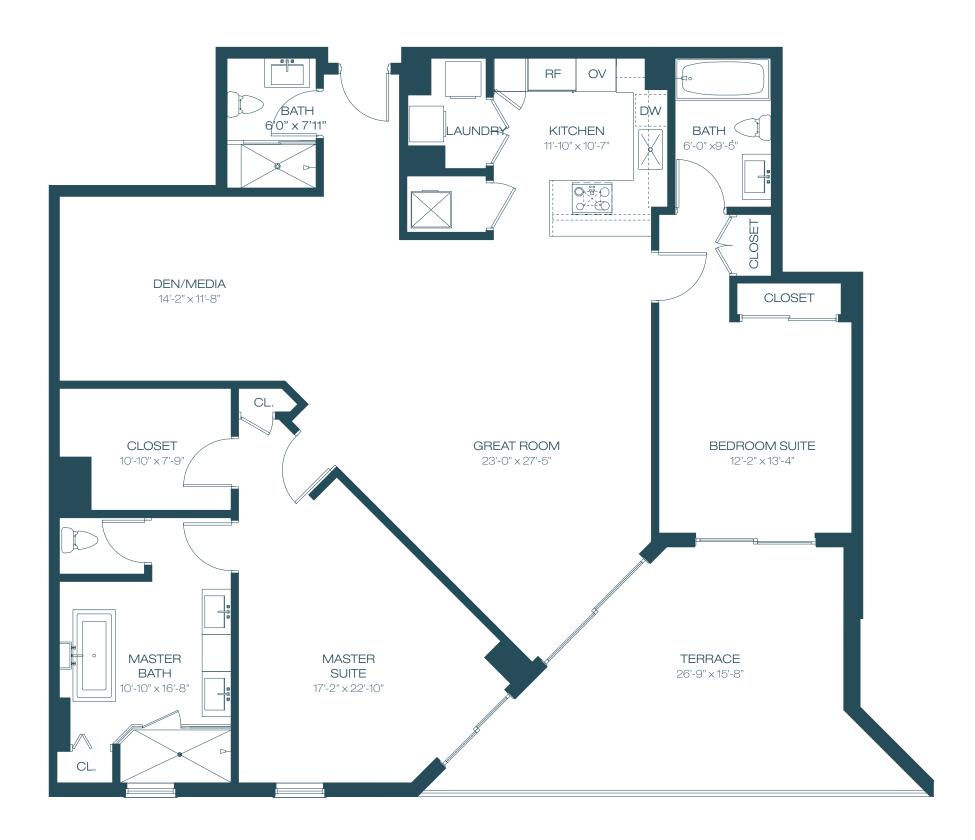


MARINA

KEY PLAN - UNIT LOCATION

Сс





UNIT Cc - 08 Line

2	BEDROOMS + DEN	3	BATHROOMS	
1	TERIOR ERRACE	1,893 311	SF SF	176 M ² 29 M ²
TC	DTAL	2,204	SF	205 M ²

17201 BISCAYNE BOULEVARD, NORTH MIAMI BEACH, FL 33160

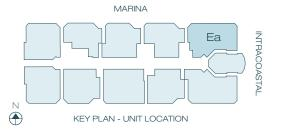
All dimensions are approximate and all floor plans and development plans are subject to change. Stated square footages and dimensions are measured to the exterior walls and the centerline of interior airspace between the perimeter walls and excludes all interior structural components and other common elements). This method used herein is generally found in sales materials and is provided to allow a prospective buyer to compare the Units with units in other condominium projects that utilize the same method. The square footage of the units, as determined under both methods, can be found in Exhibit 2 to the Declaration of Condominium. Terracose are Limited Common Elements, but are not periments of rooms set forth on this floor plan are generally taken at the farthest points of each given room (as described above and as if the room were a perfect rectangle), without regard for any cutouts or variations. Accordingly, the area of the actual room will typically be smaller than the product obtained by multiplying the stated length and will not necessarily accurately reflect the final plans and specifications for the development.



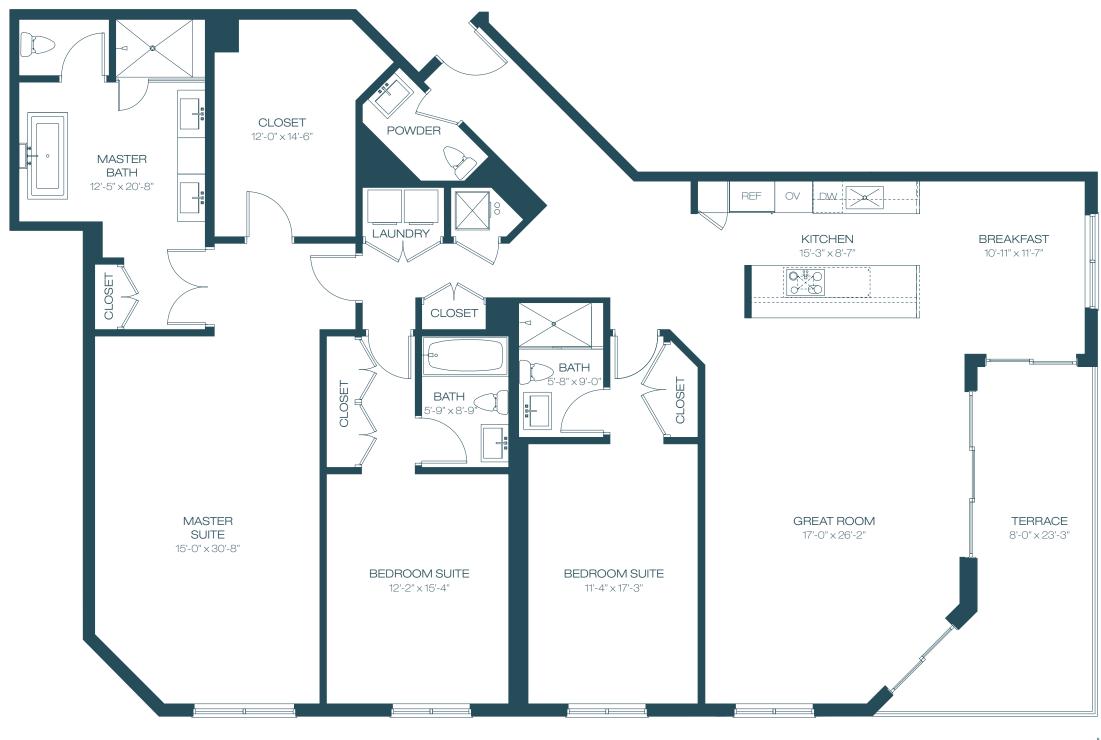


UNIT Ea - 09 Line

3	BEDROOMS	3.5	BATHF	ROOMS
	ERIOR RRACE	2,42° 210	1SF)SF	225 M² 19 M²
TO	TAL	2,63	1 SF	244 M²







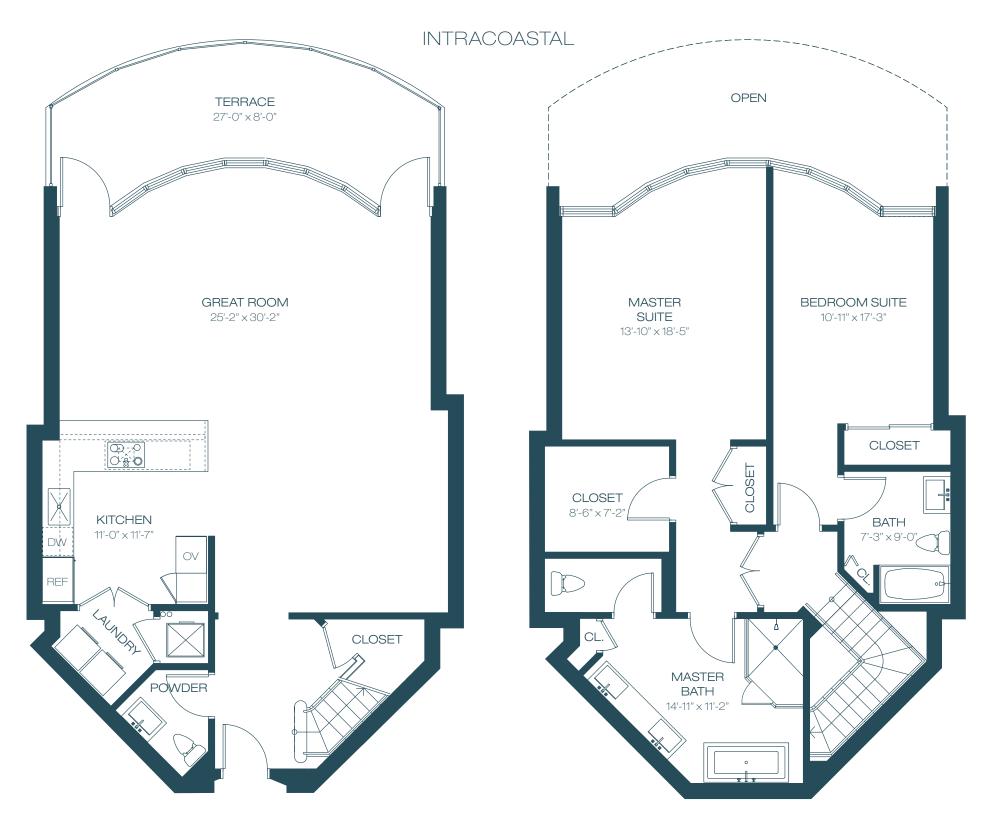
UNIT Fa - 10 Line

3	BEDROOMS	3.5	BATH	ROOMS
	ERIOR RRACE	2,599 210	SF	241 M ² 20 M ²
TO	TAL	2,809	SF	261 M ²

MARINA

NARINA





UNIT G - 11 Line

2	BEDROOMS	2.5	BATHROOMS	
INTERIOR TERRACE		2,080 216	SF SF	193 M² 20 M²
TO	 ГАL	2,296	SF	213 M ²

